Preprocessing 00	Training Procedure 0000	Conclusions	Acknowledgments

Ensemble of maximized Weighted AUC models for the maximization of the median discovery significance

Roberto Díaz-Morales - rdiazm@tsc.uc3m.es

University Carlos III de Madrid Department of Signal Theory and Communications

December, 2014



(日)

The challenge 0000	Preprocessing 00	Training Procedure 0000		
Table of Co	ontents			

1 The challenge

- The ATLAS and CMS experiments
- The HEPML Challenge
- The Dataset
- The Goal

2 Preprocessing

- Reducing the Feature Space
- Missing Values Imputation

3 Training Procedure

- AMS Maximization
- Bootstrap Aggregating
- Ensemble
- Schema
- 4 Results

6 Conclusions



6 Acknowledgments





• At CERN, inside the LHC, proton beams are accelerated in both directions. Some protons collide producing a variety of different particles with a broad range of energies.



• ATLAS and CMS are two of the general purpose particle physics detectors built on the LHC.



- The ATLAS and CMS experiments claimed the discovery of the Higgs Boson through decay mechanisms.
- The dataset for this competition was provided by the official ATLAS detector simulator.



The challenge $0 \bullet 00$	Preprocessing 00	Training Procedure 0000		
The HEPM	L Challenge			

The Higgs Boson Machine Learning Challenge was organized to encourage the collaboration between high energy physicist and data scientist.

The Challenge was was hosted by Kaggle

It took place from May 12th 2014 to September 15th 2014.

It brought together 1785 teams.



The challenge 0000	Preprocessing 00	Training Procedure 0000		
The Datase	t			

$$\mathcal{D} = \{ (\mathbf{x}_1, y_1, w_1), ..., (\mathbf{x}_n, y_n, w_n) \}$$
$$y_i \in \{ background, signal \}$$
$$\mathbf{x}_i \in \mathbb{R}^d$$
$$w_i \in \mathbb{R}^+$$

- Events divided into two categories.
- A weight associated to every event.
- Dataset size n=250000
- Number of features d=30. (17 primitive and 13 derived)
- Missing values.



The challenge $000 \bullet$	Preprocessing 00	Training Procedure 0000		
Evaluation	metric			


The goal was, given the feature space, to find the region where the signal events are signifiantly higher than the background events.

The evaluation metric was the approximate median significance (AMS):


$$AMS = \sqrt{2\left((s+b+b_r)\log\left(1+\frac{s}{b+b_r}\right) - s\right)} \approx \frac{s}{\sqrt{b}}$$
$$s = \sum_{i=1}^n w_i 1\{y_i = s\} 1\{\hat{y}_i = s\}$$
$$b = \sum_{i=1}^n w_i 1\{y_i = b\} 1\{\hat{y}_i = s\}$$
$$b_r = 10$$




(日) (四) (三) (三) (三)



Rotation and change of direction to make the events invariant to the angle ϕ and direction of the z axis. Reduces by 2 the number of features. For example, the 5 ϕ angles:



Become:





ъ



Some events have missig values, for example:

- Jets can appear 0, 1, 2 or 3 times in an event, some features are undefined depending the number of jets:
 - The azimuth angle of a jet is undefined if the number of jets is 0.
 - The pseudorapidity separation between jets is undefined if the number of jets is 0 or 1.
 - ...
- The estimated mass of the Higgs boson candidate may be undefined.

There are eight different kinds of patterns if we look at the number of jets and the estimated mass.

Every missing data has been replaced by his mean and eight binary features has been added to indicate what kind of pattern is.



The challenge 0000	Preprocessing 00	Training Procedure		
AMS Maxi	mization			

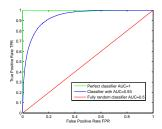
Maximizing the AMS is not an easy task:

- It is not differentiable.
- Non convex.

Can be approximated as:

$$AMS \approx \frac{s}{\sqrt{b}}$$

Let's try a different approach, finding the parameters that obtain the highest AUC.



$$WTPR = \frac{\sum_{i=1}^{n} w_i \{y_i = s\} \{\hat{y}_i = s\}}{\sum_{i=1}^{n} w_i \{y_i = s\}}$$
$$= \frac{s}{max(s)}$$

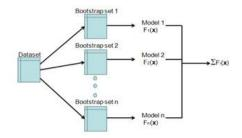
$$WFPR = \frac{\sum_{i=1}^{n} w_i \{y_i = b\} \{\hat{y}_i = s\}}{\sum_{i=1}^{n} w_i \{y_i = b\}}$$
$$= \frac{b}{max(b)}$$

The challenge 0000	Preprocessing 00	Training Procedure ●000		
Bootstrap A	Aggregating			

Working with the dataset I observed some instability in the results:

- $\bullet\,$ Small changes in the parameters $\rightarrow\,$ Very different results
- $\bullet~{\rm Removing}$ a small number of samples $\rightarrow~{\rm Very}$ different results

Bootstrap aggregating, also calling bagging, is a technique to improve the stability of machine learning algorithms.



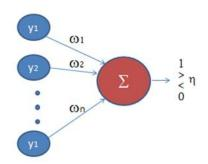
It reduces the variance of the results as well as help to avoid overfitting.



The challenge 0000	Training Procedure $0 \bullet 0 0$		
Ensemble			

Ensemble methods use the output of multiple learning classifiers to obtain a better predictive performance than a single classifier.

Empirically, these techniques are able to achieve better results if there is diversity among the classifiers.



To avoid overfitting problems I chose a linear combination of model because of its simplicity. The weights $w = \{w_1, ..., w_l\}$ and the threshold η have been chosen to maximize the AMS.

The challenge 0000	Preprocessing 00	Training Procedure ○○●○		
The Algorit	thm			

Given a data set with n samples $\mathcal{D} = \{(\mathbf{x}_1, y_1, w_1), ..., (\mathbf{x}_n, y_n, w_n)\}$

Step 0: Initialization

- A set of m training sets is generated using different transformations. $\mathbf{D} = \{\mathcal{D}_1, ..., \mathcal{D}_m\}, \text{ where } \mathcal{D}_i = \{(f_i(\mathbf{x}_1), y_1, w_1), ..., (f_i(\mathbf{x}_n), y_n, w_n)\}$
- d possible algorithms.
- The number of possible models is then s = md.

Step 1: Parameter selection

The parameters every model have been chosen to achieve the maximum WAUC.

Step 2: Bagging

Every model has been trained using bagging to stabilize results.

Step 3: Ensemble

The final classifier is built as a linear combination of l the models:

$$\begin{aligned} f(\mathbf{x_i}) &= \sum_{i=1}^{l} w_i f_i(\mathbf{x_i}) \stackrel{1}{\underset{0}{\gtrless}} \eta \\ \mathbf{w} &= \{w_1, ..., w_l\} \text{ and } \eta \text{ are obtained to maximize the AMS.} \end{aligned}$$



(日) (四) (日) (日)

The challenge 0000	Preprocessing 00	Training Procedure $000 \bullet$		
Algorithms	and feature	expansion		

Algorithms:

- Gradient Boosting Machines
- Random Forests
- Linear Classifiers
 - Logistic Regression
 - Support Vector Machines
- Multilayer Perceptron (MLP)

Training sets:

- \mathcal{D}_0 the original training set.
- \mathcal{D}_1 contains \mathcal{D}_0 and the product of every pair of features.
- \mathcal{D}_2 contains \mathcal{D}_0 and the ratios of every pair of features.
- \mathcal{D}_3 contains \mathcal{D}_0 and the subtraction of every pair of features.
- \mathcal{D}_4 contains \mathcal{D}_0 and the new features of \mathcal{D}_1 and \mathcal{D}_2 .
- \mathcal{D}_5 contains \mathcal{D}_0 and the new features of \mathcal{D}_1 and \mathcal{D}_3 .
- \mathcal{D}_6 contains \mathcal{D}_0 and the new features of \mathcal{D}_1 , \mathcal{D}_2 and \mathcal{D}_3 .



The challenge 0000	Preprocessing 00	Training Procedure 0000	Results	
Results				

The test set contained 550000 events, whose labels and weights were unknown.

The leaderboard during the challenge was calculated on $18\,\%$ of the test set (public leaderboard).

The final leader board was calculated on the other $82\,\%$ (private leader board).

The strategy was submitting models using different elements in the ensemble and selecting the two best models based on the public leaderboard.

The best solution was obtained using the models obtained using XGBoost and the data sets \mathcal{D}_1 , \mathcal{D}_4 , \mathcal{D}_5 .

This model reached an AMS of 3.75864 in the private leaderboard, finishing 9th of 1785 teams.



э

The challenge 0000	Preprocessing 00	Training Procedure 0000	Conclusions	
Conclusions	5			

- This is a simple but efficient way to deal with the maximization of the AMS.
- Easily parallelizable:
 - The algorithms can run in a multithread environment.
 - Bagging can be implemented in parallel.
- The performance has been tested finishing 9th of 1785 teams.



The challenge 0000	Preprocessing 00	Training Procedure 0000			Acknowledgments
Acknowledgements					

My deepest gratitude:

- To the organizers.
- To everyone who participated in the challenge.

Thank you!!

ヘロト ヘロト ヘヨト ヘヨト

